

A Tale of Two Markets: Merino versus Broad Wool

Chris Wilcox Chairman, Market Intelligence Committee

> IWTO 2017 Congress, Harrogate May 2017





Key Points

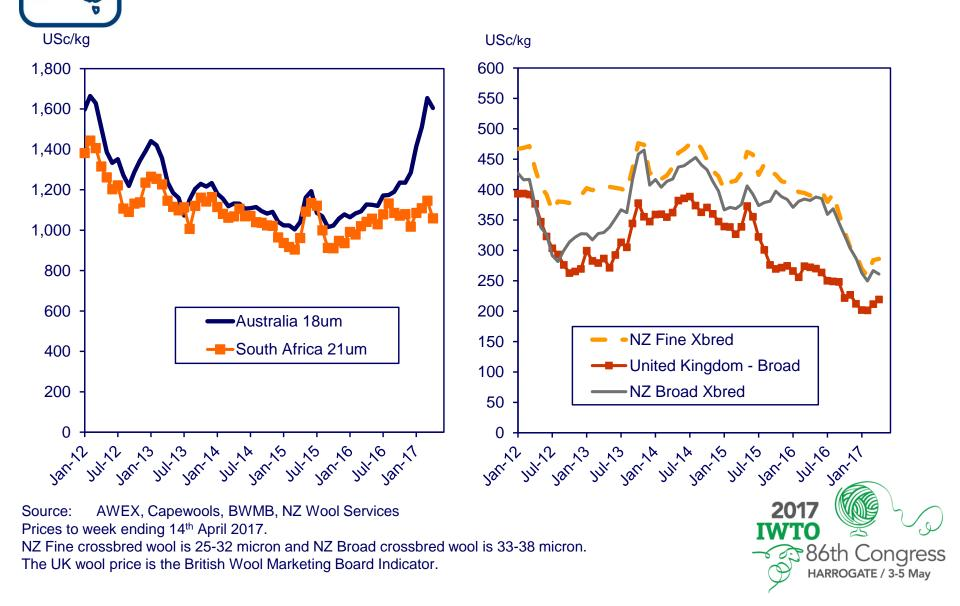
- 1. Fine Merino prices surge, Medium and Broad wool prices plunge
- 2. Global production edges higher
- 3. Production from Merino wool producing countries to slide?
- 4. Gap between interior textile wool and apparel wool production widens
- 5. Positive wool textile business conditions for apparel
- 6. Raw wool exports from Merino producing countries lifts...
- 7. ...but exports from broader wool producing countries drops
- 8. Fine Merino wool price relativity against competing fibres at highs...
- 9. ...Broad Crossbred wool price relativity at lows
- 10. Lacklustre retail sales for clothing and carpets/furnishings
- 11. World economy starting to strengthen





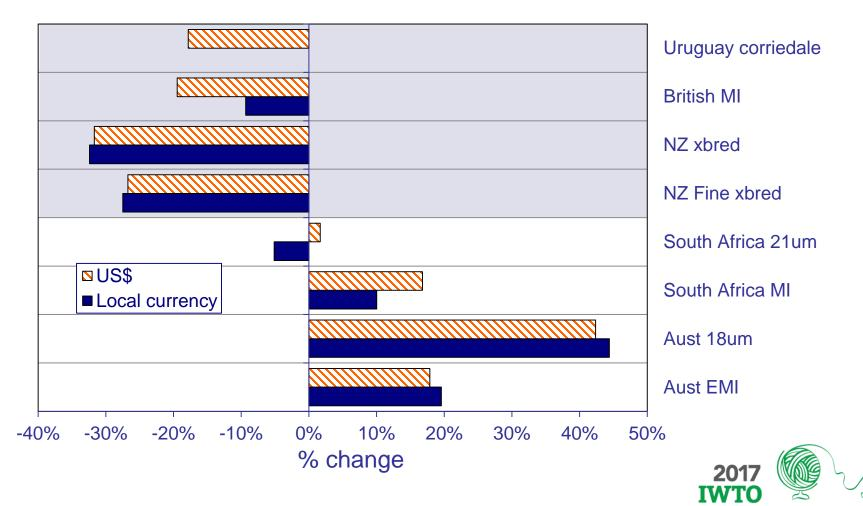
Fine Merino Wool Prices Surge; Medium and Broad Wool Prices Dive

N.C.W.S.B.





Fine Merino Wool Prices Surge; Medium and Broad Wool Prices Dive (% change April 2017 compared with April 2016)



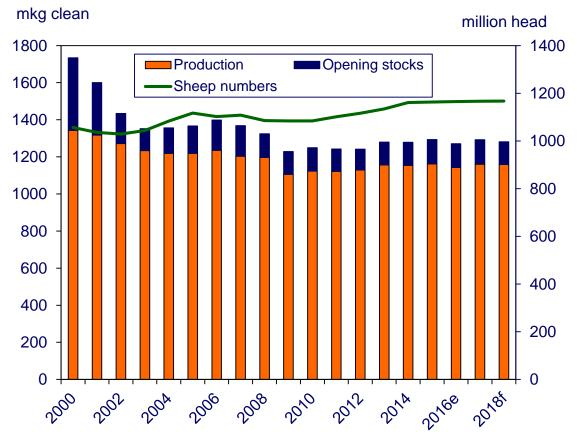
86th

HARROGATE / 3-5 May

Source: AWEX, NZ Wool Services, Capewools, BWMB, Zambrano & Cia (Uruguay)



Wool Production Increases Modestly in 2017



2016 production 1,143.2 mkg clean

2017 production 1,160.7 mkg clean

2018 production 1,159.0 mkg clean

Near 70 year lows

Stocks:Use ratio

~11% 2017 IWTO 86th Congress HARROGATE / 3-5 May

Source: Poimena Analysis, International Wool Textile Organisation, Food and Agricultural Organisation Note: The year refers to the season ending eg 2000 = 1999/2000 Data in 2016 is an estimate and data in 2017 and 2018 is a forecast Updated April 2017



World Wool Production Changes Total wool production - mkg clean

mkg clean	2016	2017f	% change	2018f	% change
"Apparel" wool IWTO countries – shading shows 60% or greater of production is Merino					
Australia	260.2	276.9	+6.4%	267.3	-3.4%
South Africa	30.3	30.7	+1.6%	31.4	+2.0%
Argentina	26.4	26.4	0.0%	26.1	-1.3%
Uruguay	18.3	18.4	+0.7%	18.4	+0.0%
USA	6.9	6.9	-0.7%	6.8	-0.9%
"Interior textile" wool IWTO countries					
China	179.6	180.1	+0.3%	180.0	0.0%
New Zealand	108.6	103.1	-5.1%	103.5	+0.4%
India	32.5	33.3	+2.4%	34.0	+2.1%
UK	23.5	23.5	0.0%	23.8	+1.2%
Mongolia	19.0	10.6	+8.1%	22.7	+10.2%
Other countries	446.4	449.2	+0.6%	453.5	+1.0%
Global	1,143.2	1,160.7	+1.5%	1,159.0	-0.1%

Source: Note: IWTO national committee reports, FAO and Poimena Analysis

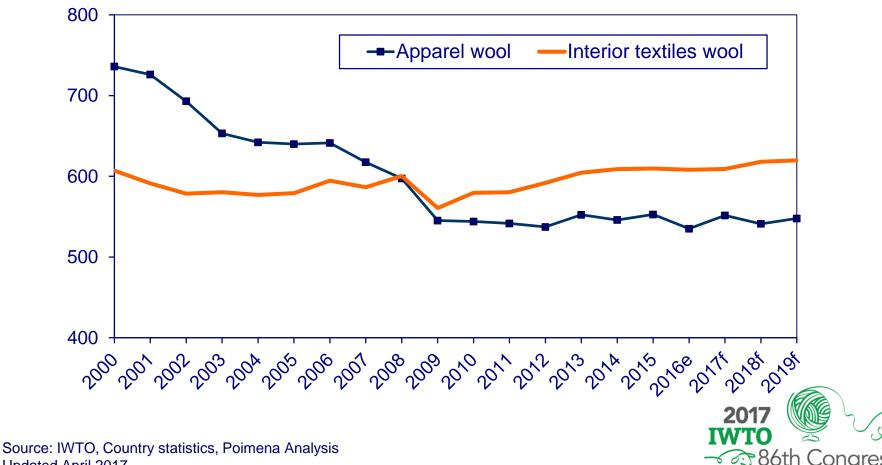
2016 = 2015/16 for Australia, NZ, Uruguay, Argentina, South Africa.

Updated: 11th April 2017



Mind the Production Gap: Interior Textile versus Apparel Wool

mkg clean



HARROGATE / 3-5 May

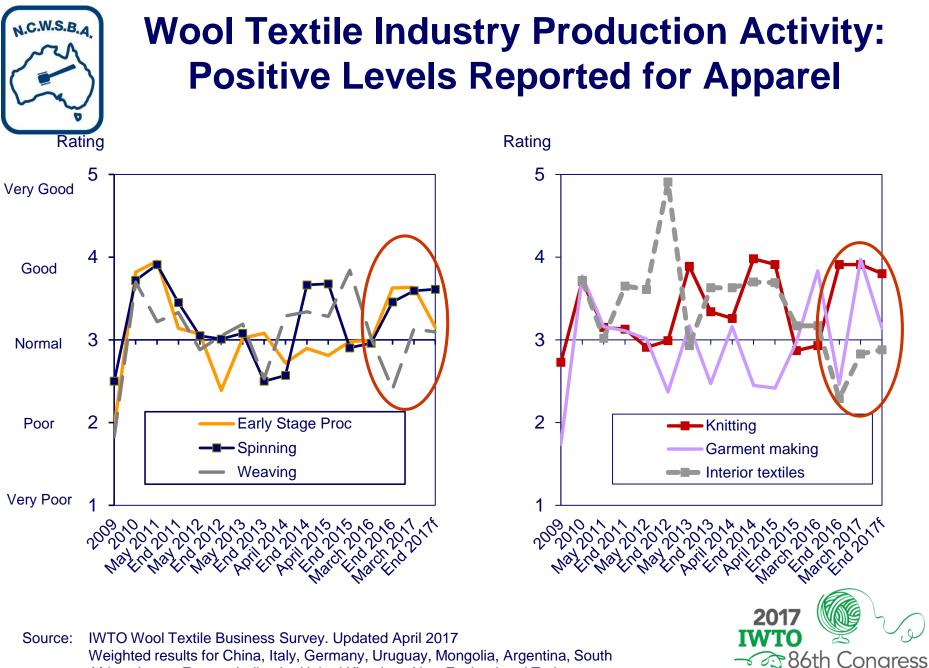
Updated April 2017



IWTO Wool Textile Business Survey 2017

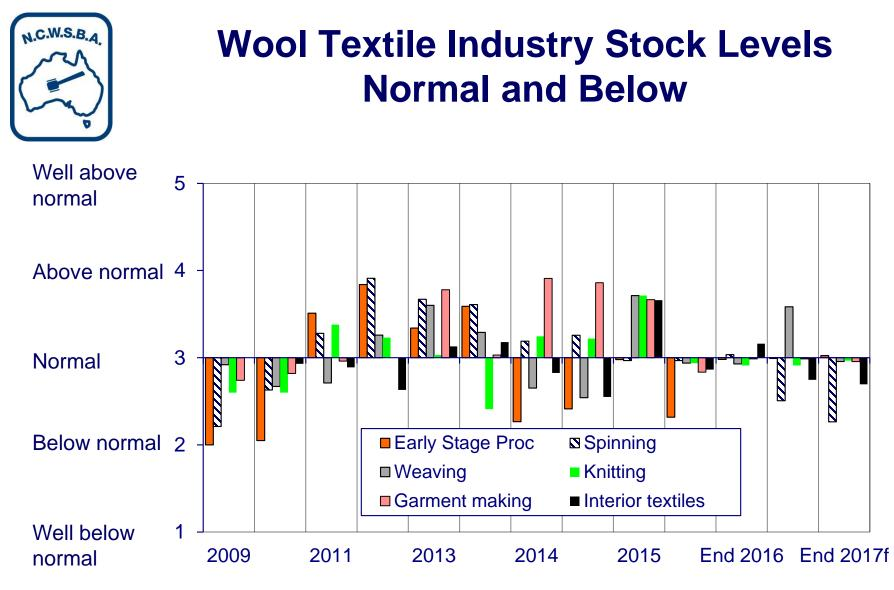
- Thirteen countries reported
- Positive aggregate activity levels for stages from early stage processing to knitting
 - Improvement on a year ago
- Interior textiles less positive
- Positive conditions and outlook in China, India, Italy, Mongolia, France, Germany,
- Negative conditions in New Zealand, Uruguay, Japan, Turkey
- Stocks under control except in weaving?





HARROGATE / 3-5 May

Africa, Japan, France, India, the United Kingdom, New Zealand and Turkey

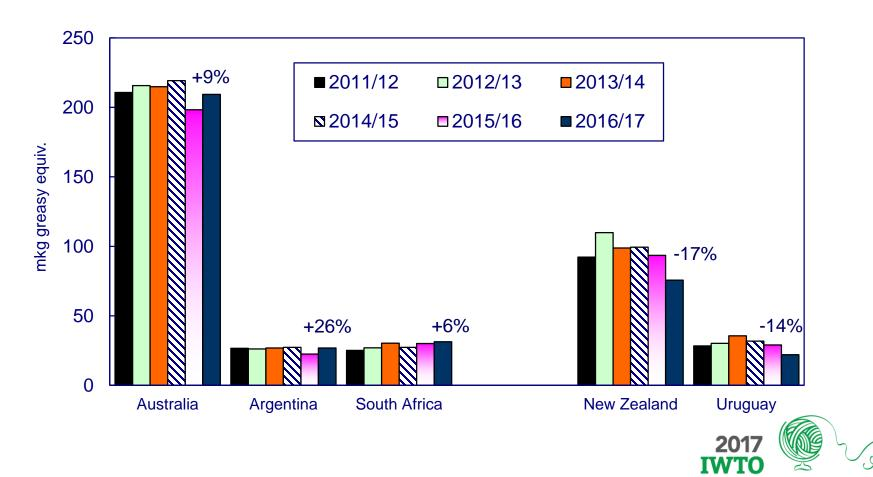


Source: IWTO Wool Textile Business Survey. Updated April 2017 Weighted results for China, Italy, Germany, Uruguay, Mongolia, Argentina, South Africa, Japan, France, India, the United Kingdom, New Zealand and Turkey





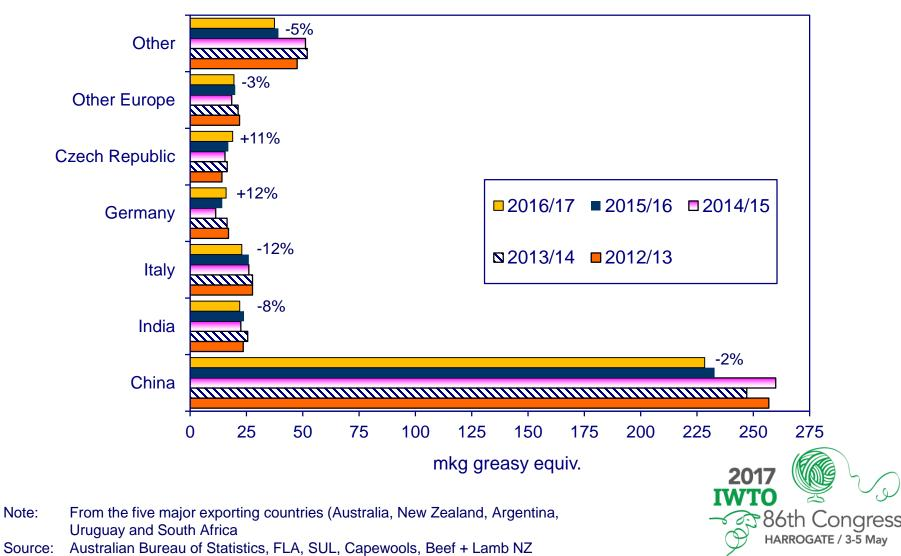
Diverging Results for Wool Exports by Major Exporting Countries Financial Year to February



HARROGATE / 3-5 May

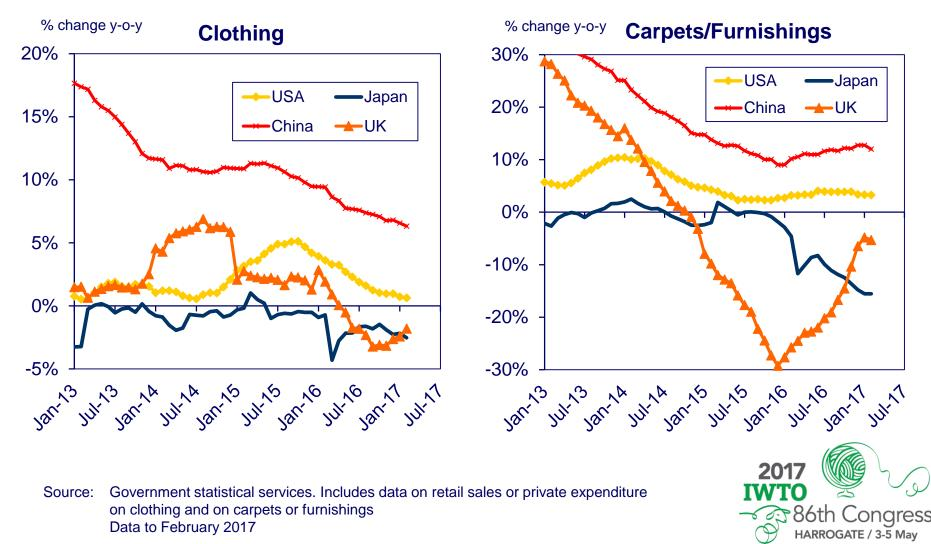


Wool Imports by Major Processing Countries Financial Year to February



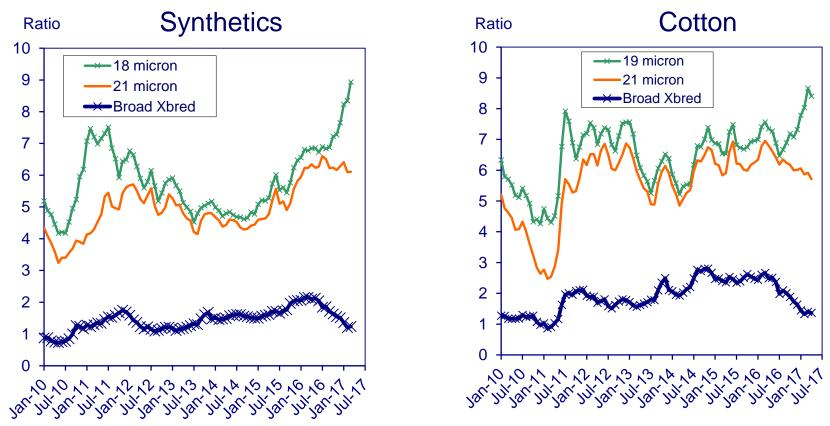


Lacklustre Retail Sales: Clothing and Carpets/Furnishings 12 month moving aggregate - % change





Fine Merino Wool Price Ratio at Highs; Broad Wool Price Ratio at Lows US\$ terms



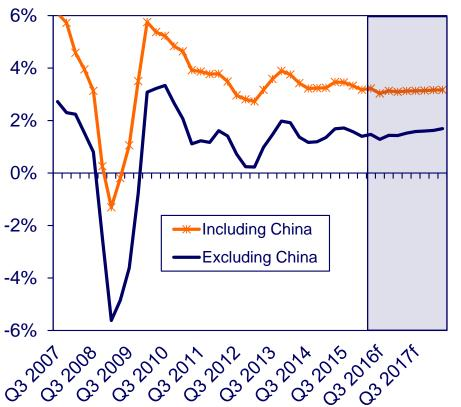
 Source: AWEX, Cotton Outlook, PCI Fibres, CIRFS, Woolmark, Poimena Analysis, Wool Services International NZ Data to March 2017
Note: For 18 micron and 21 micron wool it is Australian wool For Broad Crossbred wool it is New Zealand wool and the ratio is against acrylic fibre





Economic Growth Recovers in Major Wool Consuming Countries (% change year on year)

% change yr-on-yr



- Improved forecasts for US, Germany, France, Italy and Korea
- Economic growth in China moderates
- UK economy forecast to weaken due to Brexit
- Japan's economy drifts sideways



Source: IMF, Consensus Forecasts, International Wool Textile Organisation and Poimena Analysis Note: Economic growth in China, Japan, USA, UK, Germany, Italy, France and South Korea, weighted by wool consumption



Drivers and Prospects for 2017/18

Positives

- World economic growth strengthening
- High consumer confidence in US, Europe & Japan
- Positive conditions and outlook in major wool processing countries
- Wool textile industry stocks under control
- Low price ratio for broad wool against cotton and synthetic fibres

Negatives

- Disappointing retail sales for clothing and carpets/furnishings
- High price ratio for fine Merino wool against cotton and synthetic fibres
- Weak demand for broad wool
- Higher global production of "interior textiles" wool







Thank You!



